

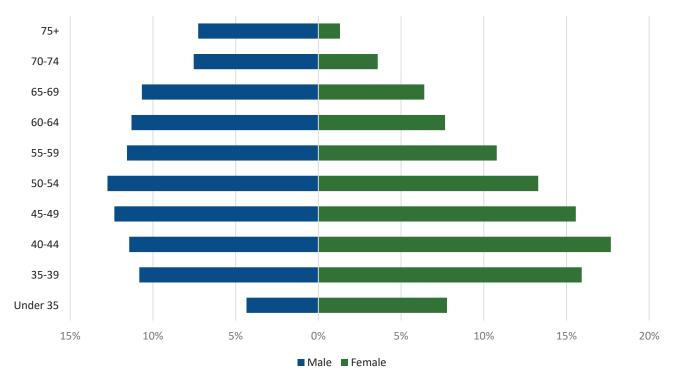
Physician Demographic Census Aggregate Report

I - PHYSICIAN INFORMATION

Census start date	4/1/2022
Census end date	3/31/2024
Created on	4/1/2024
Total Returns	25,078

Sex	To	tal	Act	ive	Ret	ired
Male	14,901	59%	13,216	53%	1,685	7%
Female	10,148	41%	9,416	38%	732	3%
	25,049	100%	22,632	90%	2,417	10%

Practitioners by sex and age:





6. How would you classify your race/ethnicity?*

	To	<u>tal</u>	Act	ive	<u>Reti</u>	red
White	15,772	62.9%	13,783	61%	1,989	82%
Black/African American	706	2.8%	671	3%	35	1%
American Indian/Alaskan Native	171	0.7%	160	1%	11	0%
Asian	5,483	21.9%	5,262	23%	221	9%
Native Hawaiian/other Pacific Islander	101	0.4%	98	0%	3	0%
Hispanic	878	3.5%	842	4%	36	1%
Other	641	2.6%	623	3%	18	1%
Prefer not to answer	2,235	8.9%	2,097	9%	138	6%

7. Do you have a DEA number?

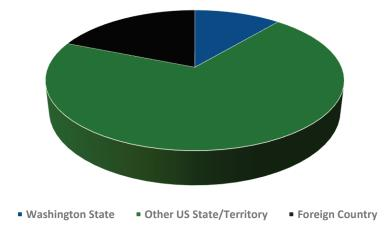
	Tot	<u>al</u>	Act	ive	<u>Reti</u>	red
Yes	22,637	90%	21,154	93%	1,483	61%
No	2,441	10%	1,507	7%	934	39%

8. Do you currently reside in Washington State?

	<u>Tc</u>	otal	Act	ive	Reti	red
Yes	17,283	69%	15,299	68%	1,984	82%
No	7,795	31%	7,362	33%	433	18%

13. Where did you obtain your Medical Degree?

Washington State	2,801	11%
Other US State/Territory	17,537	70%
Foreign Country	4,739	19%
Unknown	1	0%



*Physicians may select multiple options



14. Are you ABMS Board Certified?

	Tot	tal	Acti	ive	<u>Reti</u>	red
No	3,423	14%	2,942	13%	481	20%
Yes	21,655	86%	19,719	87%	1,936	80%

What are your ABMS Board Certifications*

General Medicine		Pathology	
Allergy and Immunology	85	Pathology - Anatomic	71
Anesthesiology	1,303	Pathology - Clinical	42
Dermatology	351	Pathology-Anatomic/Clinical	456
Emergency Medicine	1,323		
Family Medicine	3,360	Preventive Medicine	
Internal Medicine	4,737	Aerospace Medicine	15
Pediatrics	1,806	Occupational Medicine	128
Physical Medicine and Rehab.	279	Public Health & Gen. Prev. Med.	132
Radiology		Medical Genetics	
Diagnostic Medical Physics	0	Clinical Biochemical Genetics	7
Diagnostic Radiology	1,342	Clinical Cytogenetics	3
Interventional Radiology	95	Clinical Genetics	53
Medical Physics	0	Clinical Molecular Genetics	5
Nuclear Medical Physics	0	Lab. Genetics and Genomics	1
Nuclear Medicine	58		

Surgical

Radiation Oncology

Therapeutic Medical Physics

Colon and Rectal Surgery	46
Neurological Surgery	142
Obstetrics and Gynecology	863
Ophthalmology	390
Orthopaedic Surgery	603
Otolaryngology	250
Plastic Surgery	133
Surgery	711
Thoracic and Cardiac Surgery	96
Urology	230
Vascular Surgery	111

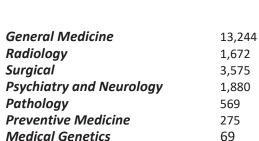
177

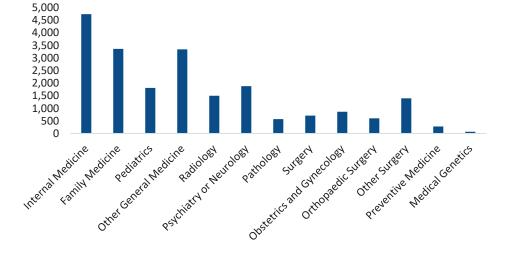
589 51 1,240

0

Psychiatry and Neurology

Neurology	
Neurology/Child Neurology	
Psychiatry	





*Physicians may select multiple options



15. Have you retired from clinical practice?

No	22,661	90%
Yes	2,417	10%

Questions 16 - 31 are only answered by physicians who have not retired

16. Do you plar	n on retiring from cl	inical pract	ice in the next 12 months?
No	21,819	96%	
Yes	842	4%	

17. Upon retirement from clinical practice, will you convert your license to "retired active"

No	298	36%
Yes	539	64%

II - PRACTICE INFORMATION

18. Do you currently practice in Washington?

Yes	16,898	75%
No	5,763	25%

19. At how many locations do you provide patient care?

0 or unknown	2,297	10%
1	13,369	59%
2	4,311	19%
3 or more	2,684	12%

20. Approximately, how much time do you spend at each site in a given month?

	Site 1	Site 2	Site 3
Over 250 hours	3%	0%	0%
200 - 250 hours	9%	0%	0%
100 - 200 hours	47%	8%	3%
Under 100 hours	42%	91%	96%
Total	100%	100%	100%



Counties	Site 1	Avg Hrs/Mo	Site 2	Avg Hrs/Mo	Site 3	Avg Hrs/Mo	Total MDs in
Northwest Washington							County
Island	54	103	17	28	11	23	75
King	7,344	117	2,544	40	902	28	7,873
Pierce	1,756	124	679	39	331	28	2,001
San Juan	36	57	8	11	5	17	50
Skagit	238	113	91	41	49	20	333
Snohomish	1,060	123	374	40	176	31	1,382
Whatcom	382	115	138	37	37	29	440
Total	10,870	118	3,851	40	1,511	28	12,154
Southwest Washington							
Clallam	132	124	32	57	6	29	154
Clark	1,274	80	387	38	131	22	1,430
Cowlitz	160	103	69	27	12	13	233
Grays Harbor	63	113	21	50	6	31	85
Jefferson	45	121	12	32	4	18	56
Kitsap	404	123	96	49	29	25	459
Lewis	73	108	43	42	18	23	124
Mason	28	168	8	37	6	31	42
Pacific	19	90	6	29	4	35	29
Skamania	0	0	4	21	1	64	5
Thurston	506	119	180	51	64	30	605
Wahkiakum	0	0	1	20	0	0	1
Total	2,704	101	859	42	281	25	3,223
Central Washington						•	
Benton	308	136	92	42	33	21	364
Chelan	173	122	56	48	8	17	198
Douglas	11	122	1	8	0	0	12
Grant	53	133	28	41	4	29	79
Kittitas	28	141	21	35	5	28	50
Klickitat	36	83	6	55	1	48	43
Okanogan	49	121	28	43	11	14	70
Yakima	273	114	89	47	17	37	319
Total	931	124	321	44	79	24	1,135
Eastern Washington							
Adams	6	134	3	43	3	7	10
Asotin	37	104	11	27	5	13	50
Columbia	4	156	2	100	0	0	5
Ferry	8	112	0	0	0	0	8
Franklin	47	130	7	47	6	23	62
Garfield	2	150	0	0	0	0	2
Lincoln	5	69	5	30	3	11	12
Pend Oreille	10	154	3	21	2	37	14
Spokane	1,110	115	414	41	164	28	1,165
Stevens	33	111	12	36	3	6	43
Walla Walla	117	128	33	38	9	21	135
Whitman	58	121	21	34	4	8	72
Total	1,437	117	511	40	199	26	1,578
Grand Total	15,942	115	5,542	40	2,070	27	18,090



21. Please indicate your current area of practice and area of residency accredited by ACGME you have received*

Area of Practice	Principal	Principal	Secondary	Secondary	ACGME	ACGME
	Practice	Percentage	Practice	Percentage	Residency	Percentage
Adolescent Medicine	36	0%	75	0%	53	0%
Allergy and Immunology	69	0%	35	0%	81	0%
Anesthesiology	1,281	6%	151	1%	1,298	5%
Cardiology	554	2%	136	1%	564	2%
Child Psychiatry	177	1%	148	1%	282	1%
Colon and Rectal Surgery	49	0%	19	0%	56	0%
Critical Care Medicine	281	1%	331	1%	543	2%
Dermatology	347	2%	62	0%	334	1%
Emergency Medicine	1,452	6%	234	1%	1,332	5%
Endocrinology	173	1%	35	0%	165	1%
Family Medicine	3,265	14%	513	2%	3,253	13%
Gastroenterology	329	1%	72	0%	336	1%
Geriatric Medicine	79	0%	252	1%	180	1%
Gynecology Only	106	0%	53	0%	87	0%
Infectious Diseases	224	1%	83	0%	279	1%
Internal Medicine	3,157	14%	1,727	8%	4,596	18%
Nephrology	212	1%	63	0%	249	1%
Neurological Surgery	161	1%	38	0%	152	1%
Neurology	603	3%	123	1%	614	2%
Obstetrics and Gynecology	746	3%	250	1%	849	3%
Occupational Medicine	143	1%	67	0%	107	0%
Ophthalmology	396	2%	61	0%	378	2%
Orthopaedic Surgery	627	3%	121	1%	599	2%
Other Surgical Specialties	92	0%	73	0%	126	1%
Otolaryngology	230	1%	32	0%	234	1%
Pathology	555	2%	154	1%	567	2%
Pediatrics	1,191	5%	558	2%	1,711	7%
Pediatrics Subspecialties	717	3%	345	2%	824	3%
Physical Medicine and Rehab.	278	1%	40	0%	279	1%
Plastic Surgery	153	1%	51	0%	158	1%
Preventive Medicine/Public Health	79	0%	163	1%	109	0%
Psychiatry	1,237	5%	268	1%	1,305	5%
Pulmonology	225	1%	143	1%	339	1%
Radiation Oncology	176	1%	28	0%	169	1%
Radiology	1,543	7%	373	2%	1,479	6%
Rheumatology	124	1%	32	0%	134	1%
Surgery	558	2%	222	1%	736	3%
Thoracic and Cardiac Surgery	108	0%	18	0%	111	0%
Urology	233	1%	44	0%	239	1%
Vascular Surgery	111	0%	24	0%	114	0%
Other (e.g. Hospitalist)	872	4%	1,403	6%	314	1%
None	99	0%	14,351	62%	1,109	4%
Total	23,048		22,971		26,444	



22. For patient related activities, indicate your practice arrangement and size of group*

Single Specialty Group	5,310	23%
Multi-Specialty Group	4,783	21%
Solo Practitioner	1,689	7%
Employee of a Hospital or Clinic	9,113	40%
State or Federal Employer	2,457	11%
Other	1,902	8%

Group size	Single	Single %	Multi	Multi %
501 +	46	1%	1,079	23%
101 - 500	585	11%	1,272	27%
51 - 100	641	12%	484	10%
21 - 50	1,094	21%	521	11%
1 - 20	2,744	52%	823	17%
Unknown	200	4%	604	13%
Total	5,310	100%	4,783	100%

23. Is your primary clinical practice:

11,214	50%
9,107	40%
2,337	10%
	9,107

24. How many Physician Assistants do you sponsor?

0	18,454	82%
1	1,898	8%
2	948	4%
3 or more	1,361	6%

25. Do you have hospital clinical privileges in Washington State?

All active licensees Yes No Total	12,782 9,879 22,661	56% 44% 100%
Practices in Washir	igton	
Yes	12,017	71%
No	4,881	29%
Total	16,898	100%
Doesn't practice in	Washington	
Yes	765	13%
No	4,998	87%
Total	5,763	100%

*Physicians may select multiple options



26. Are interpretation services offered at your practice?

No	3,972	18%
Yes	18,689	82%

If yes, what languages are offered for interpretation?

English	12,166	65%
Korean	12,029	64%
French	11,826	63%
Spanish	14,011	75%
Russian	12,334	66%
Mandarin Chinese	12,135	65%
Other	2,366	13%
Do not know	4,113	22%

27. Do you speak any languages other than English well enough to communicate with your patients?

Korean	291	1%
French	691	3%
Spanish	3,405	15%
Russian	241	1%
Mandarin Chinese	830	4%
Other	3,384	15%

28-30. Are you currently accepting patients covered by Medicare, Medicaid, Tricare? Percentage of your patient population that currently uses this insurance

		Med	icare			Med	icaid			Trie	care	
	Yes	No	Don't know	Total	Yes	No	Don't know	Total	Yes	No	Don't know	Total
Accepting	54%	14%	32%	100%	51%	15%	34%	100%	40%	15%	44%	100%
% of pts.												
67 - 100%	6%	2%	1%	4%	4%	0%	1%	3%	3%	0%	0%	1%
34 - 66%	21%	6%	4%	13%	12%	2%	2%	7%	1%	0%	1%	1%
1 - 33%	32%	11%	7%	21%	42%	17%	10%	27%	54%	12%	8%	27%
0 or unk	41%	81%	87%	61%	41%	81%	87%	63%	43%	88%	91%	71%
Total	100%	100%	100%	100%	100%	100%	100%	100%	100%	100%	100%	100%



31. In the past 12 months, how many weeks did you work or volunteer in a clinical setting?

	To	<u>tal</u>	Act	ive	<u>Reti</u>	red
48 - 52 weeks	10,558	42%	10,422	46%	136	6%
40 - 47 weeks	5,557	22%	5,475	24%	82	3%
31 - 39 weeks	574	2%	543	2%	31	1%
1 - 30 weeks	3,341	13%	2,627	12%	714	30%
0 or unknown	5,048	20%	3,594	16%	1,454	60%

32. In a typical work week, indicate the average number of hours dedicated to the following professional activities

	Clin	ical	Rese	earch	Adı	nin	Educ	ation	Volu	nteer	Oth	ner	То	tal
	Act	Ret	Act	Ret	Act	Ret	Act	Ret	Act	Ret	Act	Ret	Act	Ret
>40 hrs	25%	0%	0%	1%	1%	3%	0%	0%	0%	0%	0%	2%	52%	9%
31-40 hrs	35%	0%	1%	1%	2%	3%	0%	0%	0%	0%	2%	4%	32%	9%
30 or less	32%	1%	17%	11%	54%	19%	37%	18%	5%	17%	4%	21%	14%	42%
0 or unk	8%	99%	81%	87%	43%	76%	62%	82%	95%	82%	94%	74%	3%	40%
Total	100%	100%	100%	100%	100%	100%	100%	100%	100%	100%	100%	100%	100%	100%

33. Do you provide telehealth/telemedicine services?

	Tot	<u>al</u>	Acti	ive	Retired		
No	11,332	45%	9,157	40%	2,175	90%	
Yes	13,746	55%	13,504	60%	242	10%	

If yes, how many hours per week do you practice telehealth/telemedicine?

	<u>Tot</u>	tal	Act	<u>ive</u>	Reti	ired
Over 40 hrs	247	2%	245	2%	2	1%
31 - 40 hrs	925	7%	916	7%	9	4%
10 - 30 hrs	2,553	19%	2,521	19%	32	13%
Under 10 hrs	8,991	65%	8,843	65%	148	61%
0 or unknown	1,029	7%	978	7%	51	21%

What percentage of your telehealth/telemedicine population is provided to patients in Washington?

	<u>To</u>	<u>tal</u>	Act	ive	Ret	ired
67 - 100%	7,726	56%	7,601	56%	125	52%
34 - 66%	514	4%	506	4%	8	3%
1 - 33%	2,693	20%	2,667	20%	26	11%
0 or unknown	2,813	20%	2,730	20%	83	34%



34. Do you prescribe opioids for patients with chronic noncancer pain?

34. Do you prescribe opioids fo	•		•			
	Tot		Act		<u>Reti</u>	
No	19,469	78%	17,169	76%	2,300	95%
Yes	5,609	22%	5,492	24%	117	5%
If yes, Please estimate the nun	nber of opioid pa	tients in the	last month			
-	Tot	al	Act	ive	Reti	red
Over 100	53	0%	52	1%	1	1%
11 - 100	1,585	6%	1,575	29%	10	9%
1 -10	3,293	13%	3,257	59%	36	31%
0 or Unk	678	3%	608	11%	70	60%
35. Are you a certified pain ma	nagement specia	alict?				
35. Are you a certified pair ma	Tot		Act	ivo	Reti	rod
No	24,668	<u>.ar</u> 98%	22,271	98%	2,397	99%
	410	2%	390	2%	2,397	99% 1%
Yes	410	270	390	270	20	170
Under what section of WAC 24	•	•		•		
	<u>Tot</u>	<u>al</u>	Act		<u>Reti</u>	red
A	253	62%	244	63%	9	45%
В	86	21%	81	21%	5	25%
D	20	5%	20	5%	0	0%
E	50	12%	48	12%	2	10%
I do not Qualify	92	22%	84	22%	8	40%
36. Do you have colleague(s) to	o whom you can	refer pain pa	atients?			
	Tot	al	Act	ive	Reti	red
No, I can treat w/o referrals	1,022	4%	957	4%	65	3%
No colleagues to refer	9,564	38%	8,053	36%	1,511	63%
Yes	14,422	58%	13,608	60%	814	34%
No answer	70	0%	43	0%	27	1%
If yes, How many colleagues a	e available?					
in yes, now many concegues a	Tot	al	Act	ive	Reti	red
Unknown	3,048	21%	2,948	22%	100	12%
1	2,313	16%	2,141	16%	172	21%
2	2,930	20%	2,713	20%	217	27%
3	1,703	12%	1,599	12%	104	13%
4+	4,428	31%	4,207	31%	221	27%
	-					
37. Do you treat patients throu	-	•	Act	ivo	Reti	rod
No	22.054	<u>.ai</u> 96%		<u>95%</u>		<u>98%</u>
	23,954		21,584		2,370	
Yes	1,124	4%	1,077	5%	47	2%
Have you completed this censu		•				
	<u>Tot</u>	<u>al</u>	Act	ive	<u>Reti</u>	red
Yes	779	3%	767	3%	12	0%
No	24,299	97%	21,894	97%	2,405	100%

*Physician may select more than one option. Section E was added effective 1/1/19



Physician principal area of practice and counties with practice sites - Northwest Washington

	Island	King	Pierce	San Juan	Skagit	Snohomish	Whatcom	Total
Adolescent Medicine		20	3		1	1		25
Allergy and Immunology		30	5			11	1	47
Anesthesiology		485	148	1	40	69	49	792
Cardiology	2	198	41	1	11	36	9	298
Child Psychiatry		69	15	1	2	6	5	98
Colon and Rectal Surgery		18	4			6		28
Critical Care Medicine		132	31		8	5	2	178
Dermatology	2	110	18		10	21	12	173
Emergency Medicine	9	395	158	11	20	110	18	721
Endocrinology		73	12			8	4	97
Family Medicine/General Practice	18	939	252	7	49	216	73	1554
Gastroenterology		128	28	1	5	17	10	189
Geriatric Medicine		39	4	1			5	49
Gynecology Only		43	10			6		59
Infectious Diseases		115	24		4	12	4	159
Internal Medicine (General)	11	1047	272	3	39	206	43	1621
Nephrology	1	72	16		4	9	3	105
Neurological Surgery		55	11			10	2	78
Neurology		223	38		2	30	7	300
Obstetrics and Gynecology	3	245	69	1	9	49	8	384
Occupational Medicine		26	10		5	10	3	54
Ophthalmology	2	153	39		8	26	11	239
Orthopaedic Surgery	2	169	60		13	38	11	293
Other Surgical Specialties		33	14		1	5	2	55
Otolaryngology	1	96	30		3	18	5	153
Pathology	1	195	19		2	20	7	244
Pediatrics (General)	3	426	119	3	19	92	20	682
Pediatrics Subspecialties		416	73		1	37	4	531
Physical Med. & Rehabilitation		126	26		3	24	2	181
Plastic Surgery		72	16		2	9	3	102
Preventive Med/Public Health		21	3			2	1	27
Psychiatry	6	458	85	3	6	46	23	627
Pulmonology		114	23		3	9	5	154
Radiation Oncology		45	17		2	6	6	76
Radiology	5	339	147	15	37	99	41	683
Rheumatology	1	58	7			10	2	78
Surgery (General)	5	161	52		8	28	12	266
Thoracic and Cardiac Surgery		32	15		1	5	2	55
Urology		82	23	1	6	9	5	126
Vascular Surgery		33	9			6	3	51
Other (e.g. Hospitalist, Admin.)	3	353	50	1	8	50	16	481
None or Unknown		29	4		1	5	1	40
Total	75	7873	2000	50	333	1382	440	12153



Physician principal area of practice and counties with practice sites - Southwest Washington

Physician principal area of pra			-							-		-	_
	Clallam	Clark	Cowlitz	Grays Harbor	Jefferson	Kitsap	Lewis	Mason	Pacific	Skamania	Thurston	Wahkiakum	Total
Adolescent Medicine											2		2
Allergy and Immunology		6				2					3		11
Anesthesiology	11	76	6	4		19	3	1			40		160
Cardiology	2	42	3	2	2	12	3	1	2		18		87
Child Psychiatry		5	2		1	3	5		2		3	1	22
Colon and Rectal Surgery		9									1		10
Critical Care Medicine		25	2	1		3					6		37
Dermatology	3	19	3			7					5		37
Emergency Medicine	18	72	20	7	8	35	13	7	12		34		226
Endocrinology	1	8				3					4		16
Family Medicine/General Practice	38	187	43	13	13	88	19	12	6	4	95		518
Gastroenterology	1	26	7	1		5					8		48
Geriatric Medicine	1	4	1	1		1					1		9
Gynecology Only		10							1		3		14
Infectious Diseases		13				1	1				3		18
Internal Medicine (General)	23	201	46	15	11	88	26	5	1		101		517
Nephrology		19	1	1		8					10		39
Neurological Surgery		11				1		1			7		20
Neurology	1	55	3	2		2	1				17		81
Obstetrics and Gynecology	4	92	5	1	1	20	5	3			19		150
Occupational Medicine	1	8	1			7					2		19
Ophthalmology	3	35	7	2	1	23	6				17		94
Orthopaedic Surgery	6	41	3	3	2	16	3	2			23		99
Other Surgical Specialties		5	1			2	1				2		11
Otolaryngology		22	5			3					6		36
Pathology	1	25	3			2	5		1		7		44
Pediatrics (General)	6	93	9	8	1	15	6	3			33		174
Pediatrics Subspecialties		47	3	1		2					9		62
Physical Med. & Rehabilitation		11		1		2	2				6		22
Plastic Surgery		7	1		1	1					1		11
Preventive Med/Public Health	1	6	1			2	1				2		13
Psychiatry	8	51	8	3	5	15	4	1	1	1	18		115
Pulmonology	1	24	3			5					3		36
Radiation Oncology	3	9	2	4	1	5	4				9		37
Radiology	4	48	18	7	1	24	7	1	2		27		139
Rheumatology	1	7	2								2		12
Surgery (General)	6	36	11	2	2	12	4	3	1		11		88
Thoracic and Cardiac Surgery		3				6					3		12
Urology	2	13	4	1	1	3	1				12		37
Vascular Surgery	3	8				6					4		21
Other (e.g. Hospitalist, Admin.)	5	49	8	4	5	10	4	1			24		110
None or Unknown		2	1	1				1			4		9
Total	154	1430	233	85	56	459	124	42	29	5	605	1	3223



Physician principal area of practice and counties with practice sites - Central Washington

	Benton	Chelan	Douglas	Grant	Kittitas	Klickitat	Okanogan	Yakima	Total
Adolescent Medicine	1				1			1	3
Allergy and Immunology	1	1		1					3
Anesthesiology	13	14		2		1		10	40
Cardiology	15	10		3	1	1	2	14	46
Child Psychiatry	1	1			1			4	7
Colon and Rectal Surgery	1								1
Critical Care Medicine	5	3					1	7	16
Dermatology	3	3		1			2		9
Emergency Medicine	24	26		7	13	11	15	29	125
Endocrinology	5	1		1				2	9
Family Medicine/General Practice	33	27	7	23	9	11	24	54	188
Gastroenterology	7	5		2		1	2	4	21
Geriatric Medicine	4	1							5
Gynecology Only							1	1	2
Infectious Diseases	4	3						2	9
Internal Medicine (General)	51	22	1	7	7	2	4	45	139
Nephrology	7							2	9
Neurological Surgery	4							2	6
Neurology	7	5		1	1		1	6	21
Obstetrics and Gynecology	12	5		3			1	19	40
Occupational Medicine	7	2						2	11
Ophthalmology	14	7		1	3	2	2	7	36
Orthopaedic Surgery	19	8		1	1		2	9	40
Other Surgical Specialties		1							1
Otolaryngology	5	2		1			1	2	11
Pathology	3	2						1	6
Pediatrics (General)	21	11	3	9	2	1	2	26	75
Pediatrics Subspecialties	19	6		2	1			10	38
Physical Med. & Rehabilitation	3	5						3	11
Plastic Surgery	1							2	3
Preventive Med/Public Health	3					1			4
Psychiatry	7	7		1				9	24
Pulmonology	2	2					1	5	10
Radiation Oncology	6	1						2	9
Radiology	9	3		4	3	9	3	13	44
Rheumatology	2	2		2			1	2	9
Surgery (General)	14	4		2	3	2	3	11	39
Thoracic and Cardiac Surgery	3							1	4
Urology	7	4		2			1	3	17
Vascular Surgery	2	1		1				1	5
Other (e.g. Hospitalist, Admin.)	18	2	1	1	3	1	1	7	34
None or Unknown	1	1		1	1			1	5
Total	364	198	12	79	50	43	70	319	1135



Physician principal area of practice and counties with practice sites - Eastern Washington

i nysician principal area or pra			-								<	<	-
	Adams	Asotin	Columbia	Ferry	Franklin	Garfield	Lincoln	Pend Oreille	Spokane	Stevens	Walla Walla	Whitman	Total
Adolescent Medicine									2				2
Allergy and Immunology		1							1				2
Anesthesiology		3			5				70	2	7		87
Cardiology		2		1			1	1	38	2	5	1	51
Child Psychiatry					1			-	13		1	- 1	16
Colon and Rectal Surgery									3				3
Critical Care Medicine									12				12
Dermatology		3							27		8		38
Emergency Medicine		2	2	2	6		6	4	63	7	15	10	117
Endocrinology							1		5		1		7
Family Medicine/General Practice	8	7	2	4	11	1	4	6	158	20	13	21	255
Gastroenterology		1			2				13		4	1	21
Geriatric Medicine					1				1				2
Gynecology Only									5				5
Infectious Diseases					1	1			7		1		10
Internal Medicine (General)		9	1	1	10				152	5	30	7	215
Nephrology		1			2				15	1	1		20
Neurological Surgery									7		1		8
Neurology									31			2	33
Obstetrics and Gynecology		2			4				29		3	2	40
Occupational Medicine					1				8		1		10
Ophthalmology		1							27		3	2	33
Orthopaedic Surgery		1							53	1	4	6	65
Other Surgical Specialties									7				7
Otolaryngology									14		2		16
Pathology									28		1		29
Pediatrics (General)	1	2			7				63		4	5	82
Pediatrics Subspecialties									52				52
Physical Med. & Rehabilitation									18		4		22
Plastic Surgery		1			1				10		1		13
Preventive Med/Public Health									1				1
Psychiatry	1	2			4			1	61	2	3	4	78
Pulmonology		1							8		2		11
Radiation Oncology									14		3		17
Radiology		4							48		3	2	57
Rheumatology					2				5				7
Surgery (General)		3			1			2	24	2	5	5	42
Thoracic and Cardiac Surgery									5				5
Urology		2			1				9		2	2	16
Vascular Surgery									5		1		6
Other (e.g. Hospitalist, Admin.)		2			2				48	1	6	1	60
None or Unknown									3				3
Total	10	50	5	8	62	2	12	14	1163	43	135	72	1576



III - SECONDARY CONTACTS

MDs who did not return a census form were emailed a reminder with a link to the census. Those without a valid email address were sent a hard copy. Secondary contacts are usually made approximately three to four weeks after license renewal.

Secondary contact returns as of 03-31-2024								
Month	Contacts	Returns to Date	Return Rate					
January	357	125	35%					
February	346	119	34%					
March	499	151	30%					
Total	1202	395	33%					